

Spot



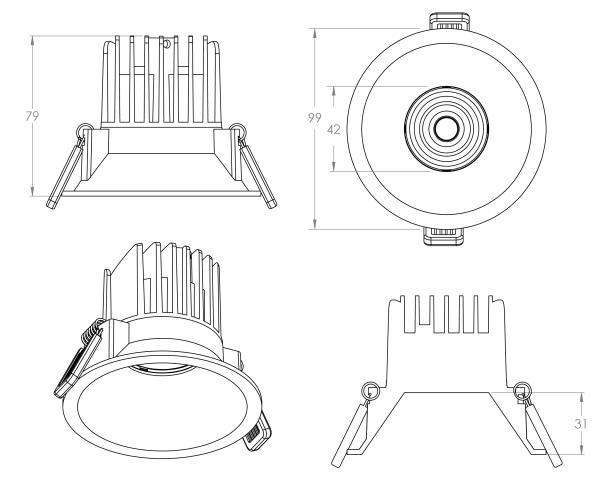
Safety & Warning!

- 1. Read all instructions carefully.
- 2. All the installation must be completed by a qualified electrician.
- 3. Install in accordance with national and local electrical code regulations.
- 4. Turn off electrical power before installing or servicing fixture in any way.
- 5. Install only at dry areas.
- 6. To reduce the risk of fire and overheating, make sure all connections to be done properly.

Leo Installation Instructions

LIGHT FORMS

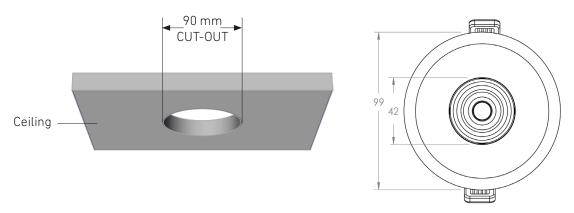
Luminaire Overview

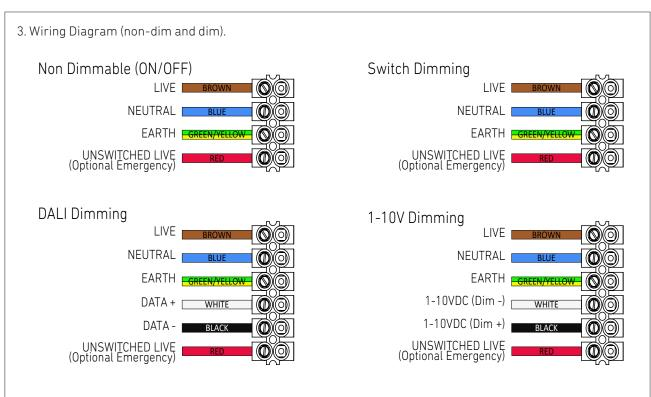


Leo

Installation Instructions

- 1. Turn off the main electrical supply from the fuse box before proceeding the installation process.
- 1. Make cut out in the ceilng as per the dimensions noted below.





4. Turn on power.