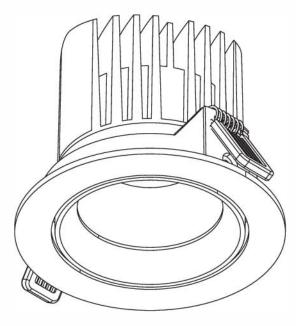
Carina Large 115 IP65 Downlight Installation / Maintenance Instructions



CAR115-DL

Precautions and Warnings

•Read all instructions carefully, the safety of this product is only guaranteed if the instructions are followed, retain these instructions for future use.

•Turn off the power suppler before installation and maintenance.

•Installation must be carried out be a trained professional in accordance with all National electrical' codes and regulations.

•To avoid the risk of fire and overheating, make sure all connection, including those made by others, are correct and secure.

•Do not pinch or apply excessive tension on the electrical wires. Damage due to improper handling and installation will void the warranty.

•If there is any damage to the product or the cable, the product must be returned to the retailer or manufacturer.





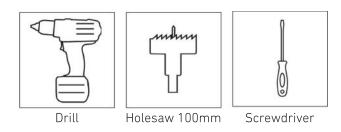
Luminaire Details

IP65
11-05
45°C

Fixing Method:	Spring clip
Bezel Diameter:	115mm
Recess Depth:	94mm
Ceiling cutout	100mm
Ceiling Thickness range:	1-25mm

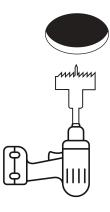
Light Forms UK Head Office	LightForms.com	8 Richfield Avenue Reading RG1 8EQ	e T +44 (0)20 8571 3785 E London@ LightForms.com
Registered in England & Wales No. 6750892		ISO 14001 Environm	fanagement nental Management ional Health & Safety Management

Tools for Installation

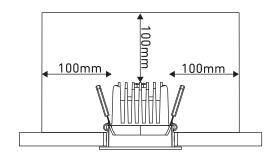




Cut 100mm diameter hole in ceiling

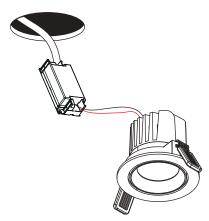


Insert luminaire, ensure 100mm clearance between luminaire and insulation. DO NOT COVER DRIVER.



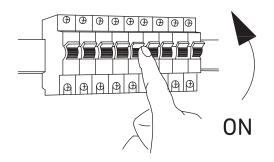
2

Make electrical connections to driver.



See next page for wiring details.

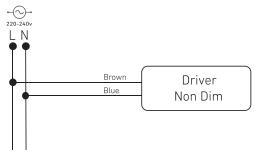
Turn on power.



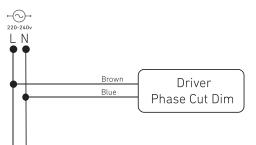
Light Forms	LightForms.com	8 Richfield Avenue	Т	+44 (0)20 8571 3785
UK Head Office		Reading	E	London@
		RG1 8EQ		LightForms.com

ISO 9001 Quality Management ISO 14001 Environmental Management Occupational Health & Safety Management ISO 45001

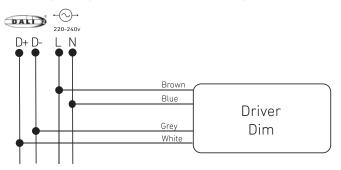
•Wiring Diagram for Non Dimmable Driver

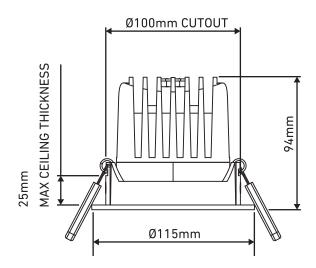


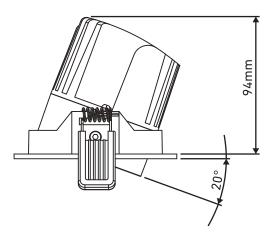
•Wiring Diagram for Phase Cut Driver



• Wiring Diagram for DALI dimming Driver



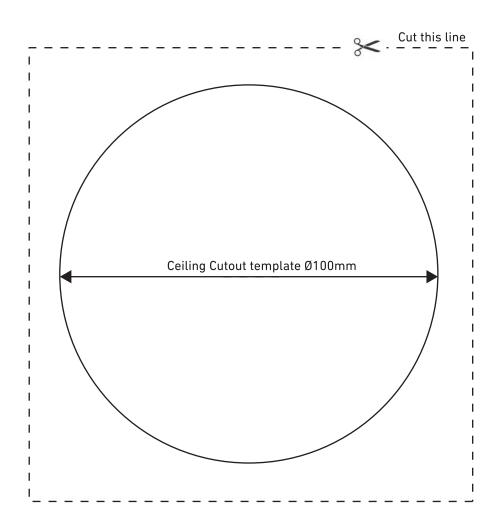




Occupational Health & Safety Management

Light Forms UK Head Office	LightForms.com	8 Richfield Avenue Reading RG1 8EQ		+44 (0)20 8571 3785 London@ LightForms.com
Registered in England & Wales No. 6750892		ISO 9001 Quality Managemen ISO 14001 Environmental Man		

ISO 45001



Light Forms UK Head Office	LightForms.com	8 Richfield Reading RG1 8EQ	d Avenue	T E	+44 (0)20 8571 3785 London@ LightForms.com
Registered in England & Wales No. 6750892		ISO 9001 ISO 14001 ISO 45001	Quality Management Environmental Manager Occupational Health & S		Management